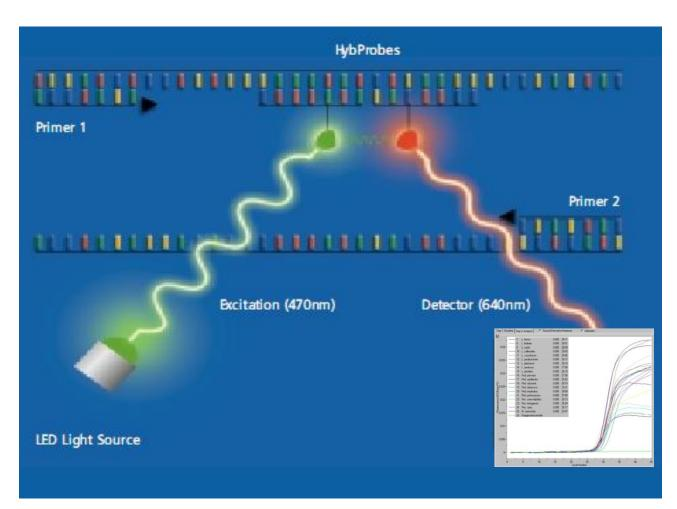


Fast and reliable screening and identification of the most relevant beer spoilage bacteria plus detection of spoilage yeasts in beer by real-time PCR

Summary:

The detection and identification of beer spoilage bacteria by conventional methods in a routine lab of a brewery is a time consuming and laborious task. Real-time PCR using the **food**proof[®] Beer Screening Kit provides easy, fast, and reliable results in 24-48h. BIOTECON Diagnostics has developed a test based on PCR and the LightCycler[®] technology from Roche. It allows the detection of 30 beer-spoilage bacteria, including 12 single identifications, in just one test. The method does not require any molecular biological skills from the user and is adjusted to the routine lab allowing a throughput of up to 30 or 96 samples (depending on the instrument) per PCR run. Real-time PCR is performed on a LightCycler[®] and uses hybridization probes and FRET (fluorescence resonance energy transfer) to detect the DNA products. After the PCR run, the absence or presence of beer spoilers can be detected immediately. Subsequent melting curve analysis allows the user to differentiate bacteria from a positive result without any further hands-on time. Differences such as length, G-C-content, and base sequence, make the signal obtained by melting curve investigation distinct for nearly every probe-DNA combination. BIOTECON Diagnostics thus provides a rapid and easy method for the screening of the most troublesome beer spoilers along with their subsequent identification.



Real-time PCR performed on a LightCycler[®] using hybridization probes and FRET (fluorescence resonance energy transfer) to detect the PCR products is illustrated in Figure 1. In each cycle the probes anneal adjacent to each other. The first fluorescent dye is excited by light at 470 nm, the energy is transferred to the second fluorescent dye, which lies in close proximity when bound to the DNA, and is emitted at 640

Fig. 1: Principle of LightCycler[®] detection using hybridization probes and FRET.

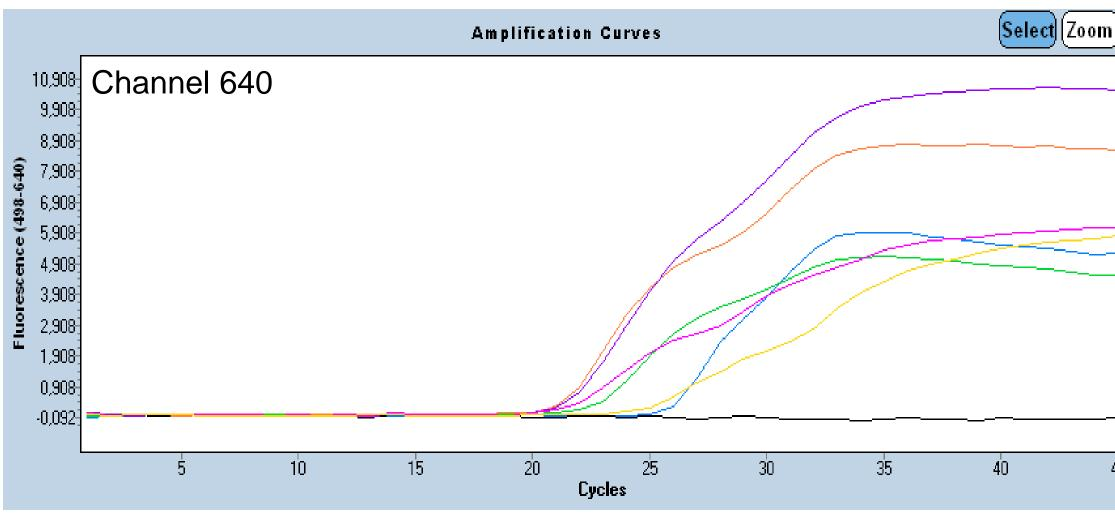
WORLD BREWING CONGRESS 2016

Markus Fandke, Dr. Sarah Borg and Dr. Cordt Grönewald - BIOTECON Diagnostics, Potsdam, Germany

Table 1. Strains detected b	by the foodproof [®] Beer Screening Kit
Lactobacillus	L. brevis, L. lindneri, L. casei, L. paracasei, L. cory L. plantarum, L. paraplantarum, L. perolens, L. har
Pectinatus	Pec. cerevisiiphilus, Pec. frisingensis, Pec. haikara
Megasphaera	M. cerevisiae, M. paucivorans, M. sueciensis
Pediococcus	Ped. damnosus, Ped. inopinatus, Ped. parvulus, P

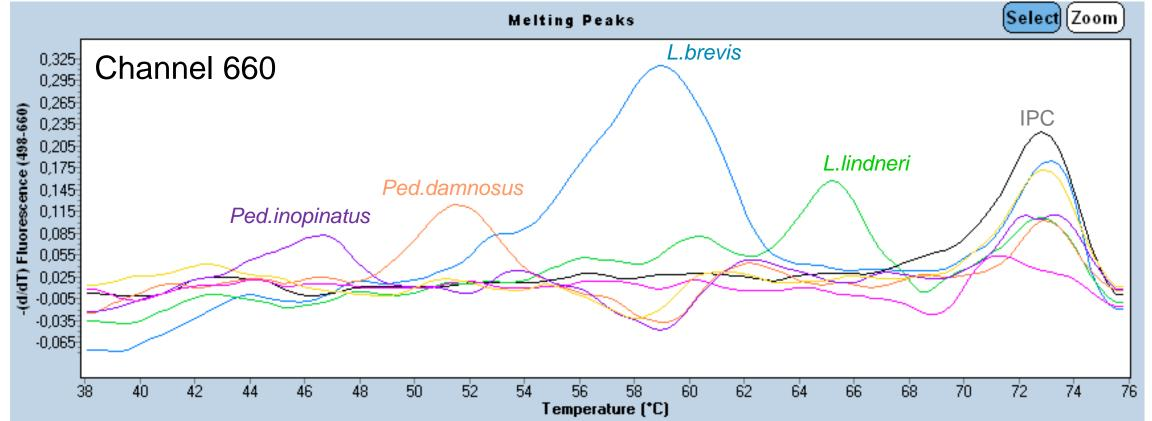
STEP 1: DETECTION

The **food**proof[®] Beer Screening Kit is a ready-to-use system for the routine lab of a brewery. Time to result just 2h after enrichment.



STEP 2: IDENTIFICATION

After amplification of bacterial DNA for detection of the beer spoilers, the LightCycler[®] carries out a melting curve analysis for identification. Melting curves differ depending on the binding strength of a specific probe. This analysis is performed automatically without any additional hands-on-time.



yniformis, L. buchneri, L. parabuchneri (frigidus), L. pentosus, L. collinoides, L. paracollinoides, arbinensis (L. perolens DSM 12745), L. sp. (DSM 6265 L. brevisimilis), L. rossiae, L. backii, L. acetotolerans

rae, Pec. sp. DSM 20764

Ped. pentosaceus, Ped. acidilactici, Ped. claussenii

presence of one or more of

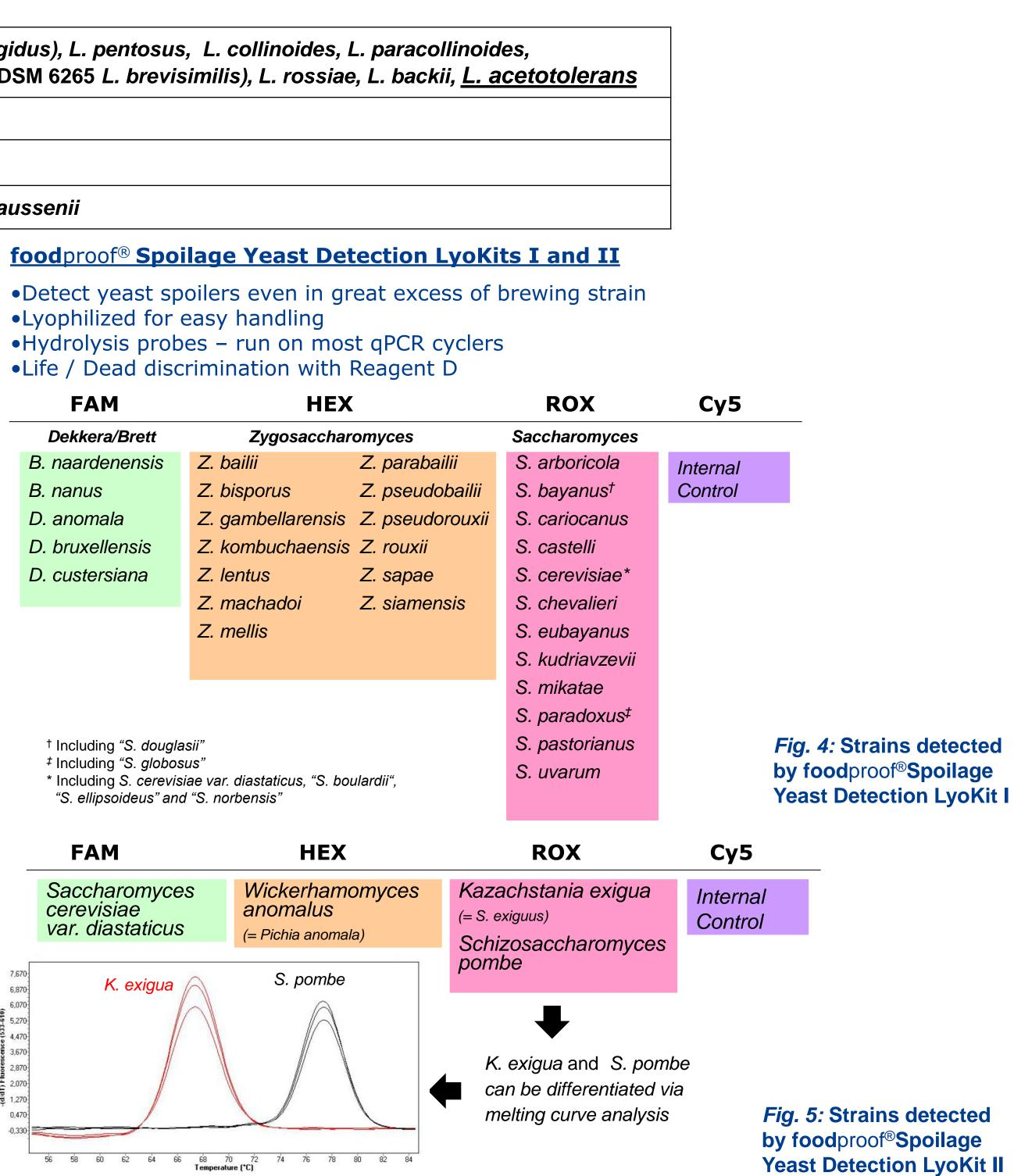
the 30 beer spoilers.

amplification

	FAM	HEX		
Dekkera/Brett		Zygosaccharomyces		S
	B. naardenensis	Z. bailii	Z. parabailii	S
	B. nanus	Z. bisporus	Z. pseudobailii	S
	D. anomala	Z. gambellarensis	Z. pseudorouxii	S
	D. bruxellensis	Z. kombuchaensis		S
	D. custersiana	Z. lentus	Z. sapae	S
		Z. machadoi	Z. siamensis	S
		Z. mellis		S
				S
				S

Fig. Melting curve 3: differentation of *Pediococcus* inopinatus, **Pediococcus** Lactobacillus damnosus, brevis, and Lactobacillus lindneri in Channel 660. The internal positive control also peaks in this channel.

"S. ellipsoideus" and "S. norbensis"



World Brewing Congress

August 13-17, 2016 Sheraton Downtown Denver Denver, CO 80202, U.S.A.